

Full Year Profit 2015. Kina Exceeds Prospectus Forecasts



Important notice and disclaimer

You must read this notice before reading or making any use of this document or any information contained in this document. By accepting this document, you agree to the following terms and conditions, including any modifications to them.

Confidentiality: This Presentation and the information contained in this Presentation are provided to the recipient (the "Recipient") on a confidential basis for the sole purpose of discussions between the Recipient and representatives of the Kina Group. This Presentation may not be disclosed to any third party or used for any other purpose without the express written permission of the Kina Group.

Disclaimer of liability: All information contained in this Presentation has been compiled by the Kina Group from sources believed by it to be accurate and reliable. The information in this Presentation was prepared as of its date, and remains subject to change without notice. The Recipient acknowledges that to the maximum extent permitted by law: (1) any and all liability in respect of the information contained in this Presentation is expressly excluded, including any liability arising from fault or negligence on the part of any person, for any direct, indirect, consequential or contingent loss or damage suffered by any person arising from the use of the information or otherwise arising in connection with it; (2) no responsibility is accepted by the Kina Group for this Presentation, any of the information, any omission from this document or any action taken by the Recipient or any other person on the basis of the information; and (3) the Kina Group is not liable to compensate or reimburse the Recipient for any liabilities, costs or expenses incurred in reviewing, investigating or analysing this document or taking any other action in relation to the Kina Group or any prospective transaction.

Not an invitation, advertisement or offer of securities: This Presentation is not, and should not be considered as, an invitation, advice or recommendation to apply for securities and does not contain any application form for securities. This Presentation does not constitute an advertisement for an offer to sell or the solicitation of an offer to buy securities. This Presentation is not a disclosure document (as defined in the Australian Corporations Act) or a prospectus (as defined in the Papua New Guinea Securities Act). The provision of this Presentation is not a representation to you or any other person that an offer of securities will be made. Any offer of securities or prospective transaction would be undertaken solely on the basis of a prospectus or other disclosure document prepared in accordance with the applicable securities laws and regulations.

Not financial product advice: The information contained in this Presentation is not, and should not be considered as, financial product advice, investment advice, legal advice, tax advice or other advice. The information does not take into account any Recipient's individual objectives, taxation position, financial situation or needs. Before acting on the information in this Presentation, Recipients should consider the appropriateness of it having regard to their particular circumstances and, if appropriate, seek professional advice, including tax advice.

No representations or warranties: None of the information set out in this Presentation or otherwise provided to a Recipient in connection with this Presentation has been independently verified. Accordingly, the Kina Group makes no representation or warranty, express or implied, as to the accuracy, timeliness, completeness, merchantability, or fitness for any particular purpose of any such information. In respect of all information provided, the Recipient will rely entirely upon its own assessment, independent analysis and advice in relation to the business, assets and financial position and affairs of Kina Securities Limited.

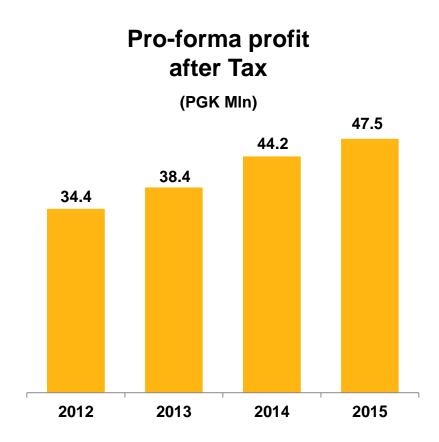
Forecasts: This Presentation may contain various plans, costs projections, estimates, forecasts and other forward looking statements ("Forecasts") which involve subjective judgments. Past performance is not a guarantee of future performance or future returns and a loss of original capital may occur. Fluctuations in exchange rates could have an adverse effect on the value or price of, or income derived from, certain investments. No representation, warranty or guarantee, whether express or implied, is made or given by the Kina Group as to the accuracy, completeness, likelihood of achievement or reasonableness of any Forecast.

Conflicts: The Kina Group, its Directors, officers, employees or agents may own shares in Kina Securities Limited. By accepting this Presentation, you acknowledge and agree that none of the Kina Group, its Directors, officers, employees or agents are responsible to you in a fiduciary capacity nor is your access to the Presentation or the information evidence of any fiduciary relationship between you, another Recipient or the Kina Group, its Directors, officers, employees or agents individually or at all.



Pro-forma Profit Beats Prospectus Forecast

- Pro-forma FY 2015 net profit of PGK47.5 million, exceeding prospectus forecast of PGK45.3 million by 4.9%
- Net interest margin of 9.6%
- Cost to Income Ratio of 44.6%
- Bad debt expense of PGK2.6 million, equal to 0.7% of gross loans and advances
- Capital adequacy ratio of 33%, post dividend, vs minimum requirement of 12%
- Dividend of 3.4 cents per share, exceeding prospectus forecast of 3.2 cents. Annualised dividend yield of 11.3%, at 90c share price

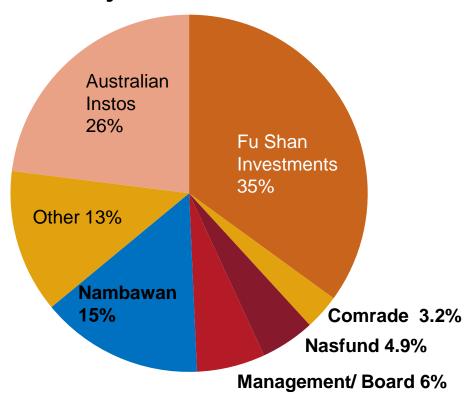




Corporate Highlights - IPO Completed

- Dual listing ASX and POMsox
- Raised PGK200 million/A\$97 million.
- 164 million shares issued
- PE ratio of 6.4 times 2015
 NPAT of A0.14/share*
- Market cap ≈ A\$150 million

Major Shareholders



Top
$$20 = 81\%$$





Corporate Highlights - Maybank merger

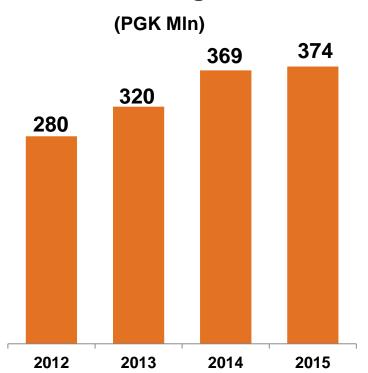
- Purchase price of PGK349 million (A\$173 million)
- Merger creates:
 - fourth largest bank in PNG
 - More than 11,000 clients
 - Seven branches and an expanding electronic network
 - Total loans ≈ PGK374 million
 - Total deposits ≈ PGK683 million
- Leading position in Funds Management, PGK5.5 billion FUM
- Leading position in Funds Administration, PGK4.85 billion FUA
- Leading market share in stockbroking in PNG





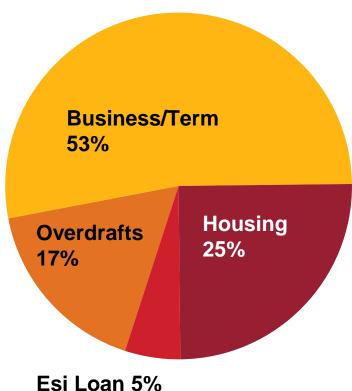
Kina Bank – Lending momentum building

Kina Lending Book




Lending growth of PGK25 million in December quarter 2015, post settlement of Maybank PNG acquisition

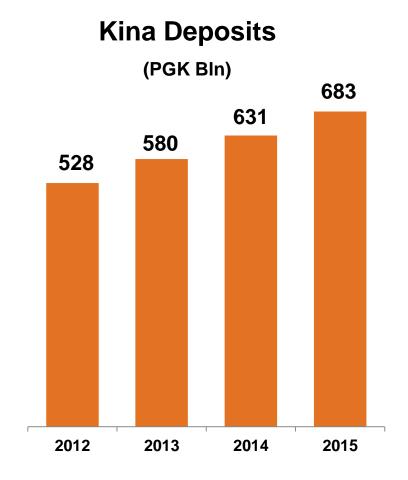
Lending breakdown





Kina Bank – Low cost deposit base



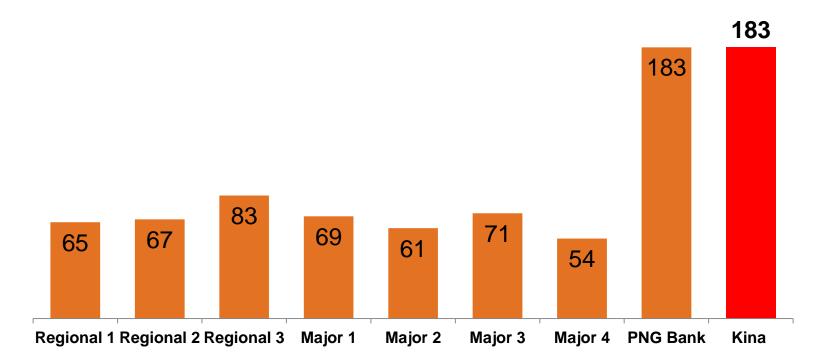




Kina Bank – Funding advantage

Large low cost deposit base provides growth potential

(Deposits as % of Lending Assets)



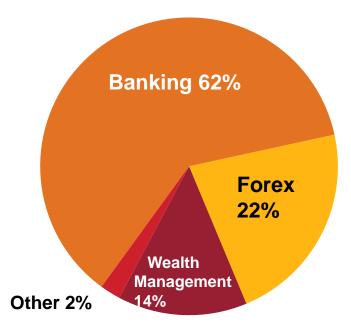
Source: Company reports. Regional Bank Group data. Major Bank data includes Retail and Business Bank divisions only



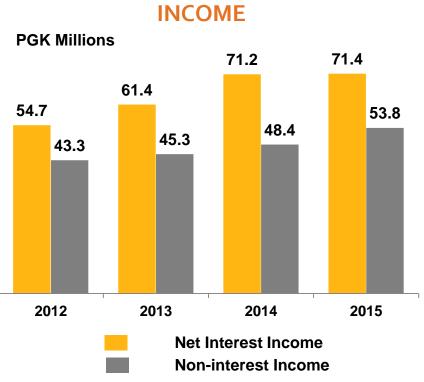
2015 Income Exceeds Prospectus forecast

Total income PGK125.2 million vs forecast of PGK124.6 million





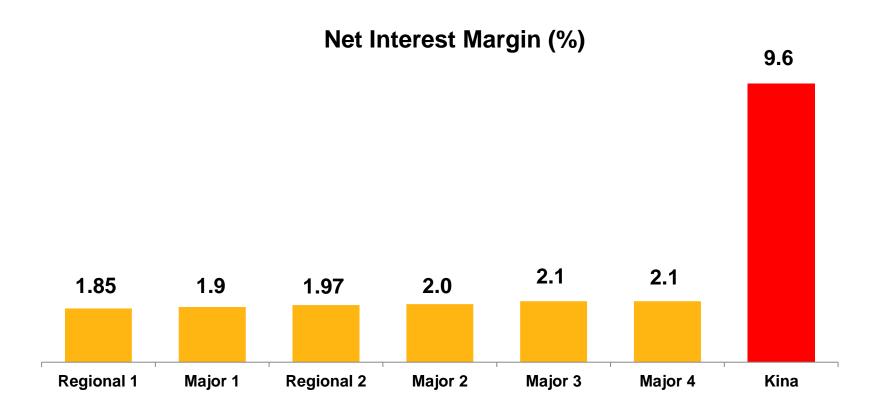




 $[\]hbox{$\star$ Certain normalisation adjustments have been made. See 2015 Results announcement for further detail.}$



Strong margin performance

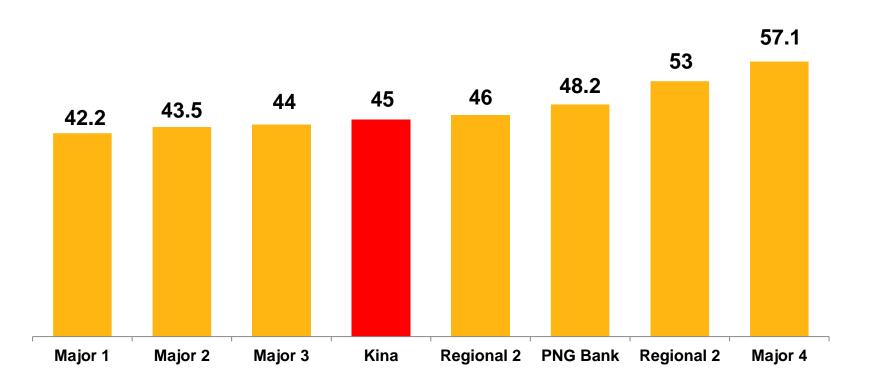


Source: Company Reports



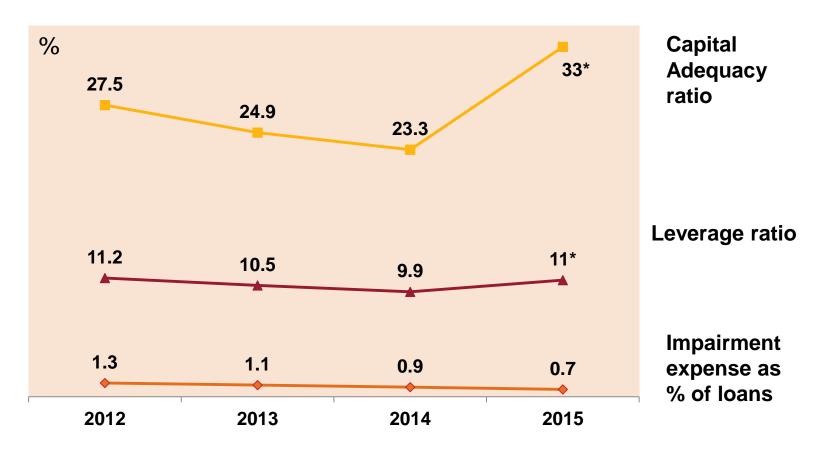
Efficient cost management

Competitive cost to income ratio (%)





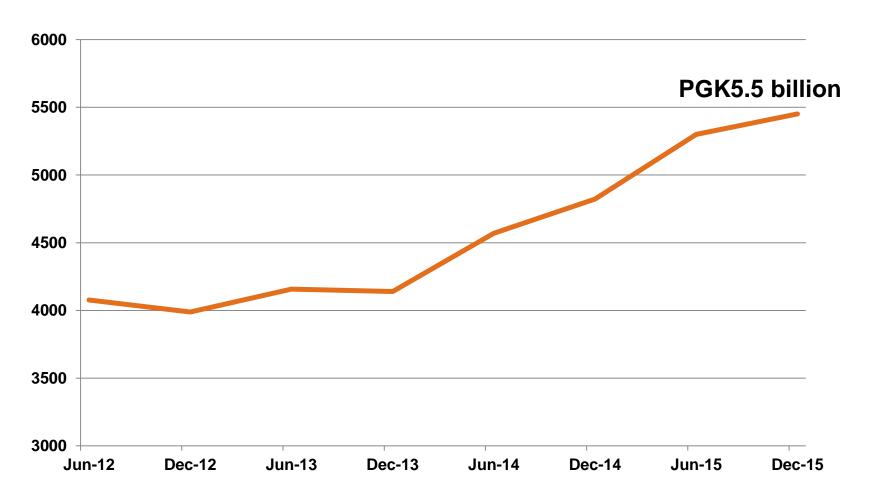
Low bad debts, strong capital adequacy



*Post 2015 final dividend

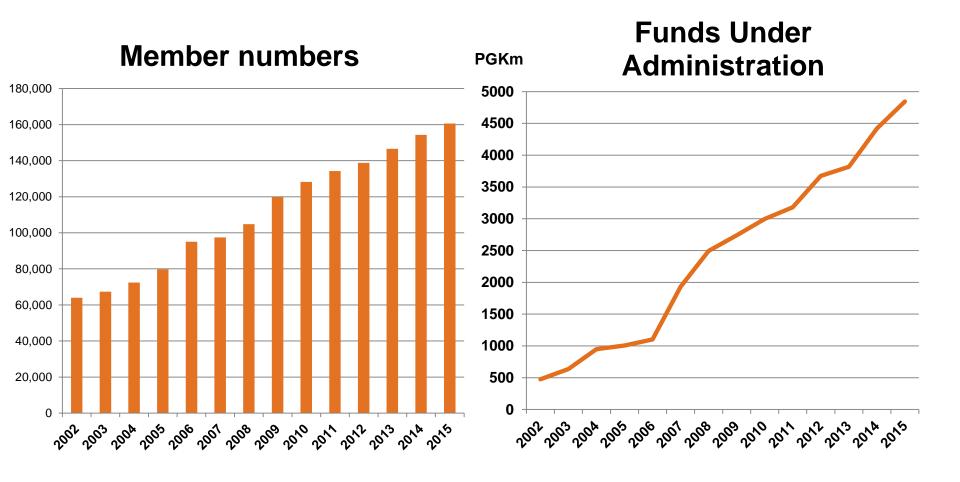


Kina Funds Under Management





Kina Funds Under Administration





Synergies from the Maybank acquisition

		PROGRESS
INVESTMENT PORTFOLIO OPTIMISATION ¹	Reallocating investment portfolio into assets with higher returns and longer maturities	
COST OF FUNDING OPTIMISATION ¹	Reduction in cost of funding due to enhanced scale and capital position	
EXPENSE SYNERGIES ²	Expense synergies from the elimination of identified duplicated functions, consolidation of back-office operations and Lae branches – estimated at K3.om-K4.om profit before tax improvement	
REVENUE SYNERGIES	Increase in revenue from the cross sell of products across the combined customer base, including FX services to Kina's existing banking customers, and Kina insourcing its wealth management and operating cost FX requirements – estimated K7.0-K10.0m profit before tax improvement	

Note: 1. Incorporated in the FY15 prospectus forecast financials

Note 2. Excluding non-cash impact of amortisation of one-off integration costs



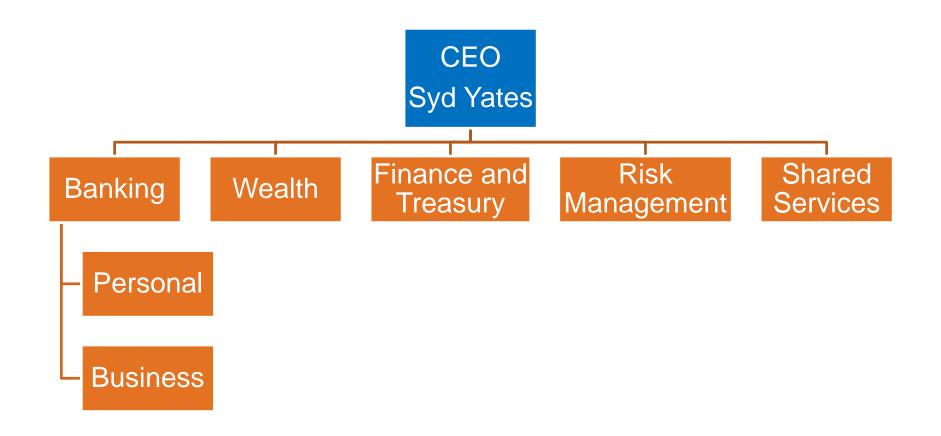
Integration and rebranding well advanced





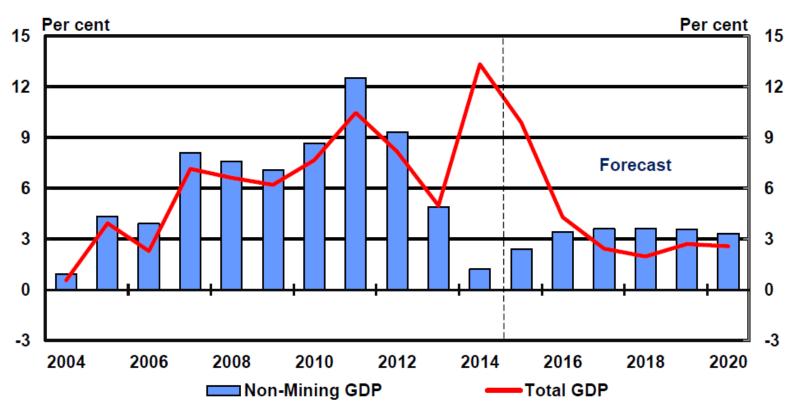
Before After

Management team strengthened





PNG – 4.3% growth forecast in 2016



Source: Department of Treasury




New developments lift public finances

- Ok Tedi mine back in production March 2016
- Drought ended in many regions
- New mining projects being advanced – Elk Antelope, Frieda River, Wafi Golpu
- Govt budget initiatives taking effect
- Sovereign Wealth Fund being established
- Financial Inclusion less than 20% of the population has access to financial services





Outlook



2016 guidance

- Net interest margin 8-10%
- Cost to income ratio < 45%
- Lending market share growth
- Deposit / Ioan ratio > 150%
- Conservative provisions
- Strong capital position
- Strong EPS growth



Kina Exceeds Prospectus Forecasts.

Full Year Results 2015